

Healthcare trends and transformation 2019 Market Intelligence, Latin America





# HEALTHCARE TRENDS AND TRANSFORMATION

Market Intelligence, Latin America

## 5 years of gathering healthcare data... and counting

## Whitepaper to **Megatrends**



2016



2017



2018



## Built on 20+ years experience in Market Intelligence

 Launch of Global Health Intelligence, formerly AMI's Healthcare practice.

2014

 3 countries in HospiScope: Brazil, Mexico, Colombia • 7 countries in HospiScope: Addition of Argentina, Chile, Peru, Puerto Rico.

2015

- ShareScope market size & share analysis.
- 11 countries in
  HospiScope:
  Addition of
  Dominican
  Republic,
  Guatemala, Costa
  Rica, Panama.
- 1<sup>st</sup> Megatrends Whitepaper.
- 14 countries in HospiScope: Addition of Bolivia, Uruguay, Paraguay.
- 2<sup>nd</sup> Megatrends Whitepaper.
- Launch of
  SurgiScope –
  procedure data
  analysis.
- 3<sup>rd</sup> Megatrends Whitepaper.
- **16 countries** in HospiScope.

2019

4<sup>th</sup> Megatrends Whitepaper.



STRICTLY PRIVATE & CONFIDENTIAL

## Global Health Intelligence solutions





## Our analysis guides important investments

#### **CLIENTS MEDIA PARTNERS**

































































































San Pablo



# INTRODUCTION AND GUESTS



## Today's speakers



Mariana Romero Roy Director of Business Dev. & Intel Global Health Intelligence mariana@intelligence.health



Guillaume Corpart
Founder & CEO
Global Health Intelligence
gc@intelligence.health



Bill (Guillermo) Garcia
Director Vertical Salud
Ricoh Latin America
guillermo.garcia@ricoh-usa.com



Patricia Ocampo
Strategy and Business Transformation
Philips
patricia.ocampo@philips.com



Juan Carlos Rodriguez
COO & Supply Chain Director
Fundacion Cardio Infantil
<a href="mailto:jrodriguezr@cardioinfantil.org">jrodriguezr@cardioinfantil.org</a>



## On the agenda

- 1. Latin America in the Global Context
- 2. Healthcare Megatrends
  - Ageing population
  - Non-Communicable diseases
  - Lack of efficiency
- **3.** Growth & Opportunities
- 4. Questions & Answers



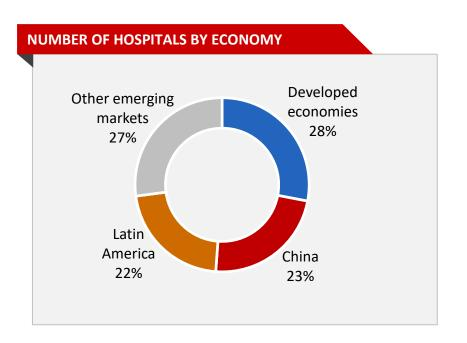


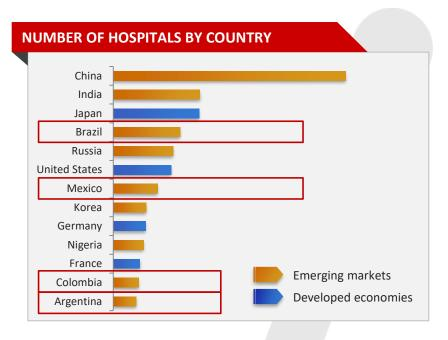


# LATIN AMERICA IN THE GLOBAL CONTEXT



# Harnessing the potential of emerging markets is key to long-term growth



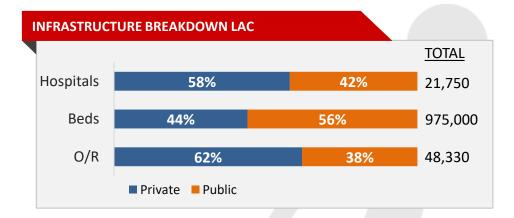


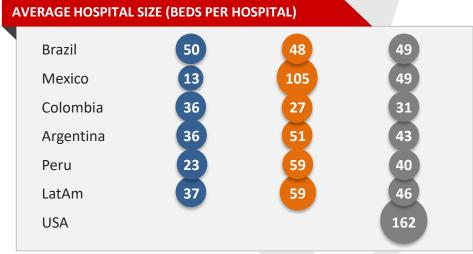
- There are 3x as many hospitals in emerging markets as there are in developed economies.
- Out of the top 10 emerging markets, 4 are in Latin America.



## The challenges of the hospital landscape

- Hospitals across Latin America are on average 3.5x smaller than those of the US.
- There is a vast size difference between between Public and Private institutions.
  - In Mexico, Public institutions on average 7x larger than their private sector counterparts. This contrasts with the ROLA where the size difference is 2x.
  - In Mexico, Public institutions account for 36% of hospitals and 80% of beds.









**HEALTHCARE MEGATRENDS** 



What are your organization's plans for investment in Latin America this year?

A. Invest more than in 2018

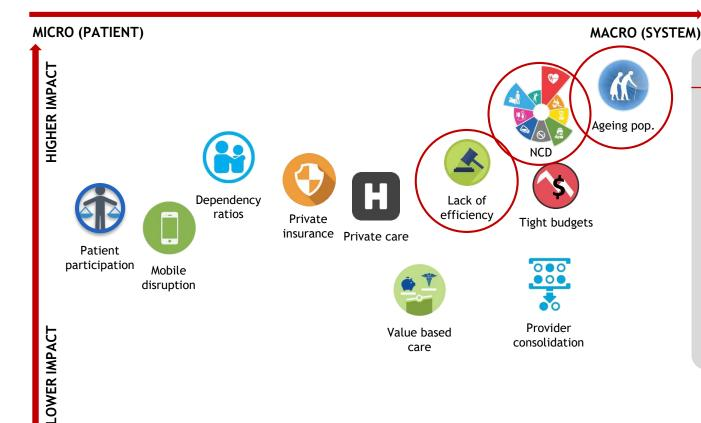
B. Invest more than in 2018

C. Maintain investments at the same level as in in 2018

**POLL QUESTION** 



## Forces of change reshape LatAm healthcare



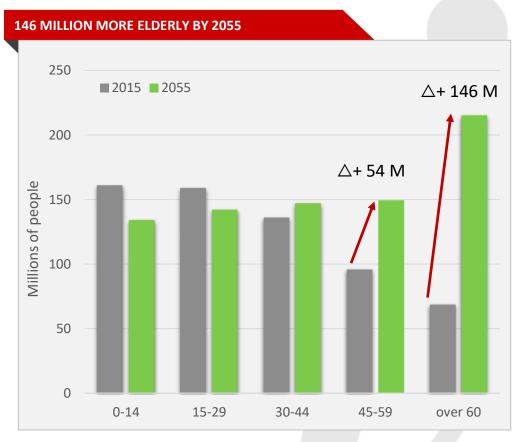
#### **3 MAJOR TRENDS**

- Ageing population
- Non-communicable diseases
- Lack of efficiency



## Latin America is the fastest ageing region in the world

- By 2055, 214 M people will be 60 years of age or older.
  - 200% increase compared to 2018 ,
  - 43% more than the next-biggest age group.
- The elderly are the greatest burden to healthcare budgets – over 80% of adults over 60 have at least one chronic disease.
- These changes impact healthcare:
  - Electrocardiographs and related equipment for heart problems are growing significantly in countries such as Argentina (7%), Peru (51%), Chile (47%) and Brazil (43%).
  - Home care solutions are expected to demonstrate a CAGR of 8.7% from 2015-2020.



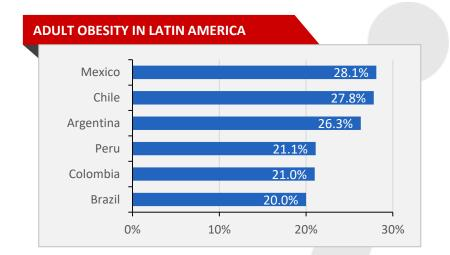


Sources: ECLAC, Center for Strategic & International Studies.

# sources: OECD Obesity Update, 2017. Renew Bariatrics 2017

## Latin America heads the global obesity epidemic

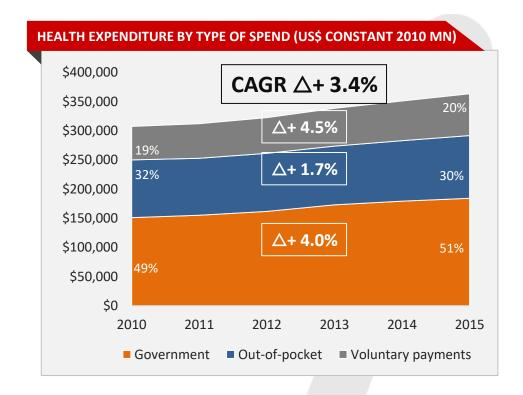
- Obesity is one of the world's most concerning public health issues, with Latin America at the forefront.
  - Obesity will reach more than 60% for women and more than 50% for men by the year 2030.
  - Childhood obesity is even more worrisome.
  - Weight has "inertia" and will continue to be a pressing topic for another 20 years, at least.
- Obesity leads to a series of related diseases, including heart disease, high blood pressure, diabetes, gout, amongst others.
  - 10% of the population has diabetes, and rising.
  - 1.1 million new cases of cancer are diagnosed in each year, resulting in 600,000 deaths a year.
  - The cancer death rate in Latin America will increase by 106% by 2030.
  - 20% to 40% of adults cope with high blood pressure.





# Healthcare expenditure on the rise Highest growth seen in Chile, Peru and Colombia

- Healthcare expenditure is growing at a CAGR of 3.4% per year.
  - Chile, Peru and Colombia are outpacing the market with 8%, 7% and 5% CAGR respectively.
- Voluntary payments (including private insurance) is the fastest growing segment.
  - Chile and Colombia are outpacing the market with 9% CAGR each.
  - Argentina showed growth in 2015 after 4 years of continual decline.
- Public sector expenditure is rising 2x faster than Private sector expenditure.
  - Peru and Chile are outpacing the market with 11% and 8% CAGR respectively





## Private insurance expands to the middle class

- Public healthcare has <u>some</u> well established, highly regarded institutions.
- It's not "just" a money issue.
  - Fiscal austerity, Red-tape, System inefficiencies, and Corruption, all limit timely market access to the public sector.
- Patients seek coverage from the private sector.
- Private insurance is expanding at >20% per year in some markets, looking to grow into the middle class and working class (SES C, C-).
  - Driven by international healthcare providers.
  - Non-traditional players are creating their own plans.
- Results in a proliferation of Small, Specialized Private Clinics and Hospitals.
  - ~80% of treatments in Private hospitals are covered by insurance.



	SES	% POP.	INCOME US\$		
	A/B	7%	>\$90K	Private	
	C+	14%	\$55-\$90K	coverage	
	С	18%	\$25-\$55K	Expansion	
	C-	16%	\$15-\$25K	opportunit	У
-1	D+	20%	\$8-\$15K		
1	D	18%	\$2.5-\$8K	Public	
1	E	7%	<\$2.5K		
	_				





# **GROWTH AND OPPORTUNITIES**



Which equipment categories are you seeing the most demand for right now?

A. Imaging (CT scanners, ultrasound machines, MRI machines, etc.

B. Life support (ventilators, dialysis machines, etc.)

C. Monitors (ECG, EEG, blood pressure, etc.)

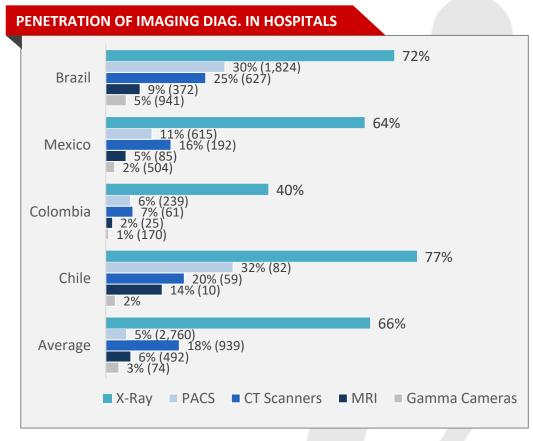
D. Treatment (Laparoscopic surgery equipment, infusion pumps, etc.)

**POLL QUESTION** 



### Existing technological infrastructure helps identify opportunities

- Growth in imaging equipment highlights the increased demand for diagnostic imaging.
- Countries demonstrating highest growth (2016-17) are Colombia, Peru and Chile.
  - In 2017, Andina and Cono Sur show the fastest growth rates in imaging equipment – Chile emerges as a potential opportunity.
  - Preliminary 2018 data points to accelerated growth for Mexico in 2018.
- Amidst singular growth spurts, a vast majority of hospitals continue to represent a potential opportunity for advanced imaging equipment.





(###) – Number of units estimated to be present in Country.

% – Total units / Total hospitals.

STRICTLY PRIVATE & CONFIDENTIAL

## Latin America boasts high growth areas



**44%** penetration of **EMR** in 2017 **4%** YOY growth



\$804 B value of
Ultrasound market by 2021
6% CAGR



**9.3%** Growth of **Pharma** market



14% penetration of PACS3% penetration of RIS



\$3.2 B value of Dialysis market by 2021
6% CAGR since 2016



**\$14.7 B otc market** in 2022



7% growth of MRI7% growth of CT



**6.6%** CAGR of Infusion Pumps



**6.3%** CAGR in **Diabetes Medication** through 2023



**30%** penetration of **Telemedicine** 



**10.5%** CAGR of **Respiratory monitoring** through 2023



**\$2.4 B** Wound care market in 2025



**7.5%** CAGR of **Clinical laboratory** through 2025



Source: GHI analysis.
STRICTLY PRIVATE & CONFIDENTIAL

## Evolution in the hospital installed base

Based on data from HospiScope

	Nuclear medicine	>20%	>20%	> CONTRACTING <
	Infusion pumps	10%-15%	>20%	> CONTRACTING <
	Angiograms	N/A	15%-20%	>20%
	Laparoscopic surgery equipment	10%-15%	15%-20%	1%-4%
	Hemodialysis machines	10%-15%	10%-15%	>20%
	Radiotherapy equipment	N/A	7%-9%	> CONTRACTING <
	MRI	10%-15%	5%-7%	> CONTRACTING <
	Electrocardiogram	10%-15%	5%-7%	1%-4%
	CT scanners	5%-7%	5%-7%	1%-4%
	Ultrasound equipment	5%-7%	5%-7%	> CONTRACTING <
.0	Incubators	1%-4%	1%-4%	> CONTRACTING <
<b>-</b> -↓	Endoscopy machines	5%-7%	1%-4%	10%-15%
	Mammography equipment	1%-4%	1%-4%	5%-7%

Source: GHI analysis.
STRICTLY PRIVATE & CONFIDENTIAL

## 2018 growth trends per modality, by country

Based on data from ShareScope and import data

					*
<u></u>	CT scanners	<b>V</b>	个个	<b>1</b>	<b>↓</b> ↓
0-	MRI machines	<b>↑</b>	<b>↑</b> ↑	$\downarrow \downarrow$	<b>↑</b> ↑
	Endoscopy machines	<b>^</b>	$\uparrow \uparrow$	<b>V</b>	<b>↑</b> ↑
	X-ray machines	$\downarrow \downarrow$	$\uparrow \uparrow$	<b>V</b>	<b>↑</b> ↑
	Ultrasound machines	<b>^</b>	<b>↑</b> ↑	<b>V</b>	$\downarrow \downarrow$
	Anesthesia machines	$\rightarrow$	$\uparrow \uparrow$	<b>V</b>	$\downarrow \downarrow$
( Ser)	Laparoscopy equipment	<b>V</b>	<b>↑</b>	<b>↑</b>	<b>^</b>



Source: GHI analysis.

STRICTLY PRIVATE & CONFIDENTIAL

To improve your sales, which of the following do you think is the MOST helpful for you to know?

- A. Knowing which conditions are treated the most at a hospital
- B. Knowing a hospital's treatment specialties
- C. Knowing the most expensive equipment a hospital owns
- D. Knowing which equipment a hospital owns and which it leases
- E. Knowing how often a hospital purchases capital equipment

**POLL QUESTION** 





# QUESTIONS AND ANSWERS



